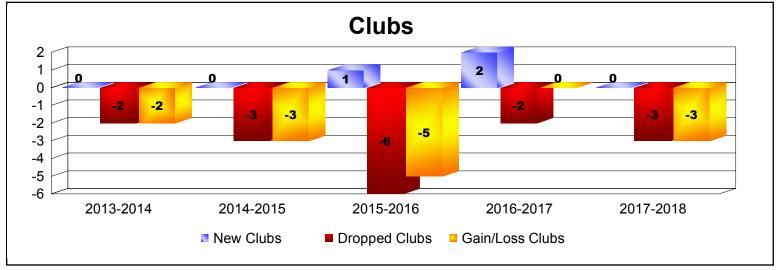
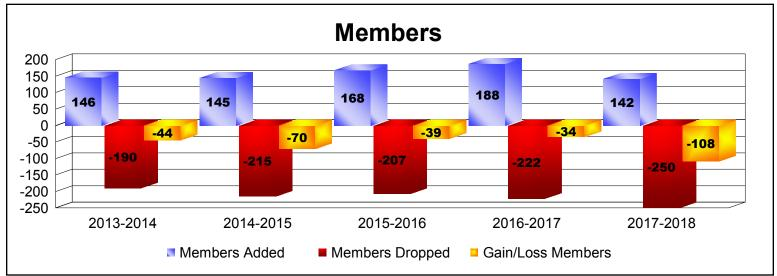
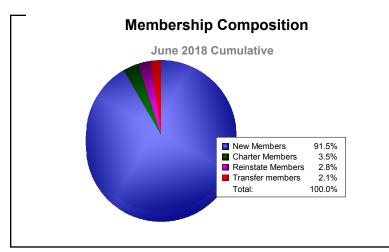
District 30 S

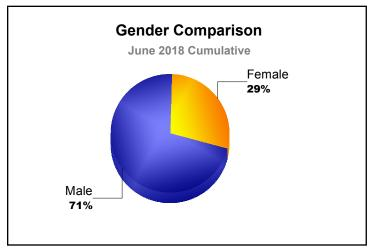
As of June 2018 Cumulative

Year	New Clubs	Dropped Clubs	Gain/ Loss Clubs	New Members	Charter Members	Reinstate Members	Transfer Members	Total Member Added	Total Members Dropped	Gain/ Loss Members
2013-2014	0	-2	-2	113	15	12	6	146	-190	-44
2014-2015	0	-3	-3	136	1	6	2	145	-215	-70
2015-2016	1	-6	-5	117	32	15	4	168	-207	-39
2016-2017	2	-2	0	104	60	18	6	188	-222	-34
2017-2018	0	-3	-3	130	5	4	3	142	-250	-108
Average	1	-3	-3	120	23	11	4	158	-217	-59









MBR0065 Page 1 of 1 8/27/2018 9:24:32AM